ideas

THE LATEST
IN BATHROOM
INSPIRATION





ROBERTSON.CO.NZ



A UNIQUE OVER-WATER VILLA EXPERIENCE AT MOMI BAY

The new Fiji Marriott Resort Momi Bay features 136 contemporary Deluxe rooms and 114 luxurious Bure Villas, including 22 unique over-water Bure Villas.



Solo Shower Mixer



AMERICAN STANDARD
Active Vessel Basin



AQUABELLA BY ELEMENTI Splash Slide 3 Function Shower











VICTORIA + ALBERT Mozzano Quarrycast Bath



orich in volcanic limestone

AMERICAN STANDARD Rotunda Bath Column with Hand Shower



AMERICAN STANDARD

Cygnet Inset Basin

12916.10



AMERICAN STANDARD

Solo Extended
Height Basin
Mixer
33155.02




Pure Freude an Wasser

GROHE RAINSHOWER SMARTCONTROL 100% CONTROL


Enjoying a refreshing and personalised shower has never been easier.

Just push the button to choose your preferred shower spray and enjoy. Switch whenever you like between a refreshing GROHE Rain/Rain O2 spray, the new TrioMassage spray to massage your head and shoulders, or simply have the Power&Soul® hand shower. Prefer two sprays at the same time? No problem, just activate both buttons.

And showering with GROHE SmartControl is even smarter... The innovative GROHE SmartControl technology offers spray selection and volume adjustment in one. Turn the GROHE ProGrip handle and alter the volume as you like. Your preferred volume setting is stored – perfect for a short shower pause or for your next shower. Smooth and intuitive controls, operated directly from the main shower unit, mean operation is simple and easy for the entire family – including children. That's Smart.











victoria (1) alber t®

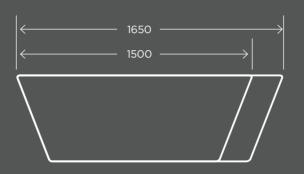
COMING SOON...

CLEAN

VETRALLA

VETRALLA II

1500(L) X 731(W) X 548(H) 52094.10 1650(L) X 731(W) X 548(H) 52095.10



Simple, deep and double-ended – ideal for modern bathrooms where space is at a premium. Available in two lengths.





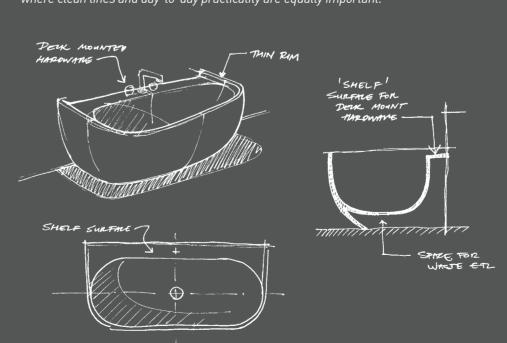
ELDON

1749(L) X 850(W) X 600(H) 52097.10

Eldon is the creation of leading British architecture and interior design studio Conran + Partners, who have applied their expertise learned through designing some of the world's top hotels and residences.

The contemporary back-to-wall bath is endowed with the curvaceous lines of a freestanding bath. A full-width tap deck hides all waste pipework and a moulded upstand allows tiles to be easily installed.

At 1749mm long, it's the perfect bathtub for bathrooms large and small where clean lines and day-to-day practicality are equally important.



VICTORIA + ALBERT FEATURES



ch in 2 olcanic mestone















COMING SOON...


LAVAMANI

Designed by Meneghello Paolelli Associati

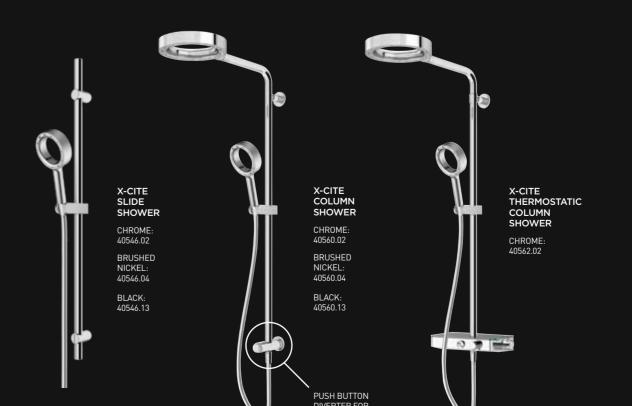
the.artceram

Led by Mr Alberto Brunelli – ArtCeram has achieved both Italian and worldwide success as an iconic company that produces real culture. Fresh, ambitious and original products, formed by the spirit of innovation and developed by celebrated Italian designers with an uncompromising love for objects of beauty.

> Since establishing their studio in Milan, product designers Sandro Meneghello and Marco Paolelli have worked side by side with leading Italian and international brands to add real value through inspired product design.







COMING SOON...



ANEW SHOWERING SENSATION


ELEMENTI

The Elementi X-Cite shower is innovative in its design, featuring a ring-shaped configuration that adds a touch of playfulness, while delivering serious performance.


X-Cite showering technology creates X-shaped blades of water that deliver an expanding spray and improved water volume, while still making efficient use of water consumption.

FEATURES:

A conventional shower has multi-directional streams with limited concentration of water spray. The X-Cite shower supplies a more voluminous water delivery, resulting in greater coverage and superior showering experience.







Air is pulled through the inner circle of the shower head, increasing the force of spray delivery.





The handleless Elementi Novara vanity collection captures the essence of minimalism, incorporating a metallic inset strip to achieve a clean and sleek design.

Combining superior New Zealand craftsmanship with high quality components, including integrated soft-close technology, Elementi furniture is built to last in the challenging bathroom environment.

The Novara collection is available in 4 quality scratch-resistant finishes.



DEZIGNA WHITE GLOSS



CORONET BEECH **WILDERNESS**



FIORDLAND ELM **WILDERNESS**



FRENCH OAK **VELVET**

ELEMENTI





Manufactured in

IT'S ALL EASILY ACCESSIBLE ONLINE

With the growing trend of working on the run, the Robertson mobile-friendly website means a wealth of information is just a click away.



Start your journey by browsing through Brand or Product group to find what you are looking for, right down to all current specifications, installation info and product finishes.



If you know what you want, just begin typing the name of the product you are after and our predictive search will do the rest.



Once you've found what you need, simply save your product choices to 'My List'. You can then print or email your favourite products.



AUCKLAND

ROBERTSON

25 Vestey Drive, Mt Wellington Ph: (09) 573 0490

Open Monday to Friday 8.30am - 5pm Saturday 9am - 1pm Closed Sunday

HOME IDEAS

165 The Strand, Parnell Ph: (09) 303 4755

Open Monday to Friday 9am - 5pm Saturday 10am - 4pm Sunday 11am - 4pm



WELLINGTON

ROBERTSON

23 Marion St, Te Aro Ph: (04) 595 1165

Open Monday to Friday 8.30am - 5pm Closed Saturday and Sunday

For a bathware consultation please make an appointment by emailing sales@robertson.co.nz



CHRISTCHURCH

HOME IDEAS

37 Mandeville Street Riccarton Ph: (03) 348 2863

Open Monday to Friday 9am - 5pm Saturday 10am - 4pm Sunday 11am - 4pm

Request our latest brochures...

Our latest IDEAS brochure is a treasure trove of innovative product and great design, while our GROHE brochure features the finest tapware from the masters of design and technology. Request your FREE copy now!

sales@robertson.co.nz





PH: +64 9 573 0490 FAX: +64 9 573 0495 EMAIL: sales@robertson.co.nz

ROBERTSON.CO.NZ