

DISTINCTIVE FORM

88

ION BASIN MIXER

MULTI PRESSURE - WELS 5 STAR MAINS PRESSURE - WELS 4 STAR

CHROME: 44251.02







GUN METAL: 44251.29

BLACK: 44251.13

ION EXTENDED HEIGHT BASIN MIXER

MULTI PRESSURE - WELS 5 STAR MAINS PRESSURE - WELS 4 STAR









ION WALL MOUNTED BASIN MIXER

MAINS PRESSURE - WELS 4 STAR

CHROME: 44256.02



BRUSHED NICKEL: 44256.04









ION BATH SPOUT

15 X 200MM WALL MOUNTED / FEMALE CHROME: 44250.02

































90

ION SHOWER MIXER

MAINS AND MULTI PRESSURE 125(W) X 160(H)





BRUSHED NICKEL: 44270.04





BLACK: 44270.13

BLACK: 44280.13

ION DIVERTER MIXER

MAINS PRESSURE 100(W) X 200(H)

CHROME: 44280.02



BRUSHED NICKEL: 44280.04

GUN METAL: 44280.29





ION KITCHEN MIXER

SWIVEL SPOUT MULTI PRESSURE - WELS 5 STAR MAINS PRESSURE - WELS 4 STAR









ION BATH COLUMN

MAINS PRESSURE WELS 3 STAR

CHROME: 44285.02


















FIVE YEAR GUARANTEE ON COLOURED FINISHES











FEATURED PRODUCT: ION BATH COLUMN DISENO ACRYLIC BACK TO WALL BATH

UNO BASIN MIXER

MULTI PRESSURE - WELS 6 STAR MAINS PRESSURE - WELS 5 STAR











UNO WALL MOUNTED BASIN MIXER

MAINS PRESSURE - WELS 5 STAR



NOTE: Handle position can be installed facing upright or downwards.







UNO EXTENDED HEIGHT BASIN MIXER

MULTI PRESSURE - WELS3 STAR MAINS PRESSURE - WELS 5 STAR











UNO WALL MOUNTED BATH MIXER

MAINS PRESSURE - WELS 5 STAR





NOTE: Handle position can be installed facing upright or downwards.












FIVE YEAR GUARANTEE ON COLOURED FINISHES













FEATURED PRODUCTS: ABOVE: UNO BRUSHED NICKEL WALL BASIN MIXER BELOW: UNO BLACK BASIN MIXER

94

UNO SHOWER MIXER

MAINS AND MULTI-PRESSURE INCLUDES BOTH SQUARE AND ROUND FACEPLATE OPTIONS 140(W) X 140(H)

CHROME: 42970.02

BRUSHED NICKEL:















BLACK:





MAINS PRESSURE Ø140

CHROME: 42971.02





GUN METAL: 42971.29





UNO BATH SPOUT

Ø15MM X 221MM / WALL MOUNTED / FEMALE

CHROME 41008.02



BRUSHED NICKEL:

GUN METAL:







UNO BATH COLUMN

MAINS PRESSURE - WELS 5 STAR









UNO FLOOR BATH SPOUT









ELEMENTI











MULTI-PRESSURE VALVE TECHNOLOGY



FOWARD ROTATING LEVER



GOOSE NECK SWIVEL SPOUT

MULTI PRESSURE - WELS 5 STAR MAINS PRESSURE - WELS 5 STAR



BRUSHED NICKEL: 43930.04



GUN METAL: 43930.29



BLACK: 43930.13



UNO KITCHEN MIXER

GOOSE NECK FOWARD ROTATING LEVER SWIVEL SPOUT WITH PULL OUT SPRAY 2 SPRAY OPTIONS: STANDARD AND VEGE SPRAY MAINS PRESSURE - WELS 5 STAR







BRUSHED NICKEL: 43931.04



GUN METAL: 43931.29



BLACK: 43931.13



UNO KITCHEN MIXER

SWIVEL SPOUT PULL OUT SPRAY WITH DOCKING SYSTEM 2 SPRAY OPTIONS: STANDARD AND VEGE SPRAY MAINS PRESSURE - WELS 4 STAR







BRUSHED NICKEL: 43932.15





FEATURED PRODUCT: UNO BLACK GOOSE NECK KITCHEN MIXER WITH PULL OUT SPRAY



96

VERONA BASIN MIXER

MULTI PRESSURE - WELS 3 STAR MAINS PRESSURE - WELS 5 STAR CHROME: 42351.02

VERONA KITCHEN MIXER

SWIVEL SPOUT MULTI PRESSURE - WELS 3 STAR MAINS PRESSURE - WELS 5 STAR





VERONA SHOWER MIXER

111(W) X 111(H) CHROME: 42370.02



VERONA DIVERTER MIXER

140(W) X 175(H) CHROME: 42380.02



PRODUCT FEATURE

ELEMENTI MULTI-PRESSURE SHOWER VALVES

The Uno, Ion and Verona shower mixers also feature a multipressure valve that has been designed for New Zealand water pressures. It can easily be adjusted to balance your hot or cold flow rates, making the most of all your water flow to improve your showering experience.



MULTI-PRESSURE VALVE TECHNOLOGY





FEATURED PRODUCT: VERONA BASIN MIXER

ELEMENTI











MAINS PRESSURE MULTI PRESSURE VALVE TECHNOLOGY





ORIGINS BASIN MIXER

MAINS PRESSURE - WELS 2 STAR

CHROME: VORI-100

98



ORIGINS EXTENDED HEIGHT BASIN MIXER

MAINS PRESSURE - WELS 2 STAR



ORIGINS SLIM BASIN MIXER

MAINS PRESSURE - WELS 0 STAR

CHROME: VORI-200



BRUSHED NICKEL: VORI-200.BRN



BRUSHED BRASS: VORI-200.BRG



ORIGINS WALL MOUNTED BASIN MIXER

MAINS PRESSURE - WELS 0 STAR

CHROME: VORI-109S

































ORIGINS SHOWER MIXER

Ø140

CHROME: VORI-145

BRUSHED NICKEL:

BRUSHED BRASS:



VORI-147

ORIGINS DIVERTER MIXER



BRUSHED NICKEL: VORI-147.BRN



BRUSHED BRASS: VORI-147.BRG



ORIGINS BIDET MIXER

POP UP WASTE MAINS PRESSURE - WELS 0 STAR CHROME: VORI-110



SWIVEL SPOUT MAINS PRESSURE - WELS 5 STAR CHROME: VORI-150S



ORIGINS BATH SPOUT

WALL MOUNTED / 180MM CHROME





ORIGINS BATH COLUMN

INCLUDES DIVERTER AND HANDSHOWER MAINS PRESSURE - WELS 3 STAR

CHROME: VORI-233 BRUSHED NICKEL: VORI-233.BRN



BRUSHED BRASS: VORI-233.BRG





VADO





0

ELEMENTS 3 OUTLET
THERMOSTATIC SHOWER MIXER

Ø196 CHROME: VELE-348C3



ELEMENTS 2 OUTLET THERMOSTATIC SHOWER MIXER

150(W) X 300(H) CHROME: VELE-128C-20



PRODUCT FEATURE

WHAT ARE THERMOSTATIC MIXERS AND WHAT ARE THE BENEFITS?

 $\label{lem:control} \textit{A thermostatic shower allows you to control your shower to}$ a precisely desired temperature. As the temperature valve is separate from the flow valve, one can be adjusted without affecting the other. A thermostatic valve can be identified as it will have a -38°+ etching/marking.

COMFORT

A necessary element to a high-spec shower enabling you to enjoy the entirety of your shower at a consistent temperature. Switch the shower off and it will keep the exact temperature for next time. Also a must when there are two or more outlets in the shower - the valve will temper the water for all outlets.

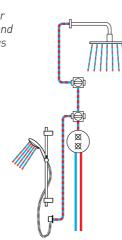
SAFETY

Sudden changes or fluctuations in water supply or temperature can cause falls and scalding, which is particularly dangerous for children and elderly.

THERMOSTATIC FUNCTIONS

THERMOSTAT WITH INDIVIDUAL STOP VALVES

Incorporated diverter valves allow you to switch between various outlets with the ability to have all outlets in use at the same time.





101

VICTORIANA BASIN MIXER

WITH POP-UP WASTE MULTI PRESSURE - WELS 0 STAR CHROME: VVIC-100



VICTORIANA BASIN PILLAR TAPS

3/4" (PAIR) MULTI PRESSURE - WELS 0 STAR CHROME: VVIC-106



VICTORIANA WALL MOUNTED BASIN MIXER

3 HOLE WITH CD VALVE MULTI PRESSURE - WELS 0 STAR CHROME: VVIC-109



VICTORIANA BATH PILLAR TAPS

3/4" (PAIR) MULTI PRESSURE - WELS 0 STAR CHROME: V VIC-136



VICTORIANA WALL MOUNTED BATH/SHOWER MIXER

WITH KIT MULTI PRESSURE - WELS 0 STAR CHROME: VVIC-120



VICTORIANA BATH COLUMN

INCLUDES HANDSHOWER MULTI PRESSURE - WELS 0 STAR CHROME: VVIC-133K







FEATURED PRODUCT: ABOVE: VICTORIANA CHROME BASIN PILLAR TAPS BELOW: VICTORIANA CHROME BASIN MIXER

















ACACIA EVOLUTION BASIN MIXER

MAINS PRESSURE - WELS 4 STAR CHROME: 44381.02



104



ACACIA EVOLUTION SIDE LEVER BASIN MIXER

MAINS PRESSURE - WELS 4 STAR



ACACIA EVOLUTION

MAINS PRESSURE - WELS 4 STAR

WALL MOUNTED

BASIN MIXER

CHROME: 44388.02

ACACIA EVOLUTION EXTENDED HEIGHT BASIN MIXER

MAINS PRESSURE - WELS 4 STAR



ACACIA EVOLUTION

MAINS PRESSURE - WELS 4 STAR

WALL MOUNTED

BATH MIXER

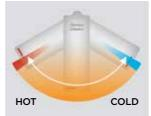
CHROME: 44389.02

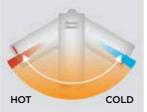
ECO HANDLE

PRODUCT FEATURE

Releases cold water instead of warm water upon lifting the lever. This saves you precious energy as it prevents the boiler from heating up, resulting in up to a 30% energy saving.

Conventional Mixers





Eco Handle Mixer



ACACIA EVOLUTION 3 TAP HOLE BASIN MIXER

MAINS PRESSURE - WELS 4 STAR CHROME: 44385.02







ACACIA EVOLUTION SHOWER MIXER TRIMSET

REQUIRES U-BOX 150(W) X 150(H) CHROME: 44390.02



ACACIA EVOLUTION DIVERTER MIXER TRIMSET

REQUIRES U-BOX 150(W) X 180(H) CHROME: 44391.02



U-BOX INTERNAL VALVE 44392.00



PRODUCT FEATURE

The Universal box is suitable for different types of walls from thick to dry walls, as well as pre-fabricated housing systems.

Easy to install and maintain, this concealed installation provides greater flexibility for anyone building, planning or just looking to renovate.





FEATURED PRODUCT: ABOVE: ACACIA EVOLUTION SIDE LEVER CHROME BASIN MIXER BELOW: ACACIA EVOLUTION CHROME BASIN MIXER

AMERICAN STANDARD









































MILANO BASIN MIXER

MAINS PRESSURE - WELS 4 STAR CHROME: 33551.02



MAINS PRESSURE - WELS 4 STAR CHROME: 33552.02

MILANO WALL MOUNTED BASIN MIXER

CHROME: 33558.02

MAINS PRESSURE - WELS 4 STAR

MILANO BATH COLUMN

INCLUDES DIVERTER AND HANDSHOWER MAINS PRESSURE - WELS 4 STAR CHROME: 33585.02









MILANO SHOWER MIXER 151(W) X 151(H)

CHROME: 33570.02





CHROME: 33580.02



MILANO BATH SPOUT

WALL MOUNTED Ø15MM X 162MM / MALE CHROME: 74031.02




































FEATURED PRODUCT:
MELANO EXTENDED HEIGHT CHROME BASIN MIXER

108

SIMPLICITY BASIN MIXER

MAINS PRESSURE - WELS 4 STAR CHROME: 31251.02

SIMPLICITY SHOWER MIXER CHROME: 31270.02

SIMPLICITY DIVERTER MIXER 120(W) X 170(H) CHROME:

WALL MOUNTED / MALE Ø15MM X 163.5MM



SIMPLICITY BATH SPOUT

CHROME: 74027.02



MAINS PRESSURE - WELS 4 STAR

LASKA NEU BASIN MIXER

CLICK CARTRIDGE

CHROME:



LASKA NEU SHOWER MIXER

Ø151

CHROME:



LASKA NEU DIVERTER MIXER

Ø161

CHROME:



LASKA NEU KITCHEN MIXER TUBULAR SPOUT MAINS PRESSURE - WELS 4 STAR CHROME: 34330.02



LASKA NEU KITCHEN MIXER CAST SPOUT MAINS PRESSURE - WELS 4 STAR CHROME: 34331.02



AMERICAN STANDARD























AMERICAN STANDARD



















TAPWARE FEATURES

110

RANTEE ON FINISHES

		BASIN MIXE	EXTENDED	WALL MOUN	3TH BASIN	SHOWER MI	DIVERTER N	BATH SPOU	BATH COLUI	BIDET MIXE	KITCHEN MI	THERMOSTA	MAINS PRE	MULTI-PRE	NUMBER OF	CLICK TECH	FLAWLESS F	EFFORTLES	SM00TH FL	ADJUSTABL	ECO HANDL	MULTIPLE F	3 YEAR GUA	5 YEAR GUA	5 YEAR GUA	10 YEAR GUA	12 YEAR GUA	LIFETIME DE	SUITABLE F	MADE IN TH
ELEMENTI																														
ION		~	•	~		~	~	~	~		~		~	•	4		~	~	~					~	~					
UNO	92, 94, 95	~	•	~		~	~	~	~		~		~	~	4		~	~	~			~		~	,					
VERONA	96	v				•	~				~		~	,	1		~	~	~					~						
VADO																														
ORIGINS		~	•	•		•	•	•	~	~	~		~		3								~				•		•	~
ELEMENTS	101											~	~		1												•		•	~
VICTORIANA	102	~		~					~				•	~	1								~				•		•	~
AMERICAN STA	AMERICAN STANDARD																													
ACACIA EVOLUTION		~	~	~	~	~	•	~					~		1	~				~	~					•		~		
MILANO		~	•	~		~	~	~	~				~		1											~		~		
SIMPLICITY	108	,				~	•	~					~		1											•		~		
LASKA NEU	109	~				•	~				•		•		1	,										~		•	~	





MAINS PRESSURE

Mains pressure water system means that the cold water and the hot water pressure is high (generally 350-500kPa). When the hot water is fed through a mains pressure hot water cylinder, a mains pressure only tap or multi-pressure tapware can be used.



MULTI-PRESSURE

An unequal water system means that the cold water pressure is higher than the hot water pressure. In most cases the hot water could be as low as 35-120 kPa and fed through a low pressure hot water cylinder, while the cold water pressure may be 500kPa. This type of pressure system requires a tap suited to multi-pressure.



DRIP FREE

American Standard

extremely durable and

keep going long after

your old washer has

ran out, eliminating

the waste of a dripping

tap. Robertson offer a

Limited Lifetime Drip

Free Guarantee on all

in American Standard

single-lever mixers.

ceramic cartridges used

ceramic discs are

5 YEAR **GUARANTEE ON ELEMENTI FINISHES**

Elementi now offer a 5 year quarantee on the finishes of ION and UNO tapware. Terms and conditions apply.



FIVE YEAR GUARANTEE ON COLOURED FINISHES

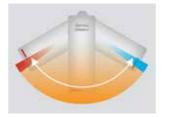
ECO HANDLE

Releases cold water instead of warm water upon lifting the lever. This saves you precious energy as it prevents the boiler from heating up, resulting in up to a 30% energy saving.



Conventional Mixers









ECO HANDLE

The Acacia Evolution Universal box (U-Box) is suitable for different types of walls from thick to dry walls, as well as pre-fabricated housing systems.

Easy to install and maintain, this concealed installation provides greater flexibility for anyone building, planning or just looking to renovate.









DRIP FREE GUARANTEE FOR LIFE OF MIXER*

ELEMENTI MULTI-PRESSURE SHOWER VALVES

The Uno, Ion and Verona shower mixers also feature a multi-pressure valve that has been designed for New Zealand water pressures. It can easily be adjusted to balance your hot or cold flow rates, making the most of all your water flow to improve your showering experience.







WELS RATING GUARANTEE SYSTEM

The New Zealand Water Efficiency Labelling Scheme (WELS) is intended to assist your purchasing decisions, to save you money, and promote water conservation. The WELS rating is indicated by the number of stars displayed; the more stars shown, the more water efficient the product is. The WELS rating also provides information on the average flow rate for products when tested at various pressures.



4 Stars ★★★★

More than 6.0 but not more than 7.5 litres per minute.

5 Stars ★★★★★

More than 4.5 but not more than 6 litres per minute.

6 Stars ★★★★★★

More than 3 but not more than 4.5 litres per minute.

