

# SIMPLE, DEEP AND DOUBLE ENDED

The Vetralla is a contemporary double ended freestanding bath tub ideal for the modern bathroom.



# PRODUCT FEATURE

VOLCANIC LIMESTONE. A SUPERIOR LONG-LASTING ALTERNATIVE TO CAST IRON AND **ACRYLIC** 

A naturally superior bath: It may sound obvious, but not all baths are created equal. British brand Victoria + Albert are passionate about their unique Quarrycast® material, made from a finely ground volcanic limestone and resin mix.


Volcanic Limestone™ is Victoria + Albert's name for the very special white rock that is perfect for making baths and basins.

This is formed when the elemental forces associated with liquid magma act upon surrounding soft, chalky limestone. The immense heat and pressure from the magma transforms the neighbouring rock into a new material made up of incredibly hard strands.

Victoria + Albert blends milled Volcanic Limestone™ with high quality resins to bind these strands into a complex 3D matrix. The finished result is Quarrycast® - a world-class composite with an exceptional strength-to-weight ratio.







# **VETRALLA**

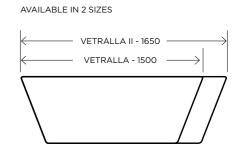
A modern bath for a modern bathroom. Vetralla is deep and double-ended with generous volume.

#### VETRALLA BATH

1500(L) X 731(W) X 548(H) QUARRYCAST: 52094.10

## VETRALLA II BATH

1650(L) X 731(W) X 548(H) QUARRYCAST: 52095.10



VICTORIA + ALBERT
















# **ELDON**

Eldon is the creation of leading British Architecture and Interior Design Studio, Conran + Partners, who have applied their expertise learned through designing some of the world's top hotels and residences.

The contemporary back-to-wall bath is endowed with the curvaceous lines of a freestanding bath. A full width tap deck hides all waste pipework and a moulded upstand allows tiles to be easily installed.

At 1749mm long, it's the perfect bathtub for bathrooms large and small where clean lines and day to day practicality are equally important.

#### ELDON BATH 1749(L) X 850(W) X 600(H) QUARRYCAST: 52097.10



# VICTORIA + ALBERT















TWENTY FIVE YEAR GUARANTEE

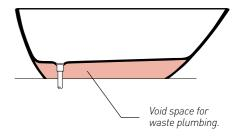


# MOZZANO II


A beautifully crafted rimless freestanding bath, designed with confident curves and ergonomic design, Mozzano II delivers a strong architectural presence in compact bathroom spaces.

# MOZZANO II BATH

1685(L) X 759(W) X 550(H) QUARRYCAST: 52067.10 A new feature of the Mozzano II is a void space underneath the bath for waste plumbing and P-Trap installation (depending on trap height). A reduced internal depth also allows for easier transfer in and out of the bath, makes bathing children effortless, and requires less water to fill.



72



# **BARCELONA**

An opulent oval shape and generous dimensions make the Barcelona II and III a freestanding bath that must be experienced. Refer to page 22 for Barcelona vessel basin.

BARCELONA II BATH


1698(L) X 806(W) X 535(H) QUARRYCAST: 52086.10

# BARCELONA III BATH

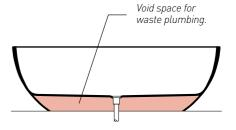
1792(L) X 865(W) X 552(H) QUARRYCAST: 52083.10

# BARCELONA III - 1792 -BARCELONA II - 1698

AVAILABLE IN 2 SIZES



A new feature of the Barcelona II is a void space underneath the bath for waste plumbing and P-Trap installation (depending on trap height). A reduced internal depth also allows for easier transfer in and out of the bath, makes bathing children effortless, and requires less water to fill.



VICTORIA + ALBERT













 $\textit{All pricing is GST inclusive. Terms and conditions apply. *Refer to our guarantees for details. For more information \textit{visit ROBERTSON.CO.NZ} \\$ 





# IONIAN

Following the success of the iOS tub, the lonian is longer, providing a generous angle of recline for a fabulous soak. A distinctive variable width rim further enhances the subtle oval design.

#### IONIAN BATH

1701(L) X 793(W) X 614(H) QUARRYCAST: 52090.10



# CHESHIRE

The timeless classic - a deep Victorian double ended roll top bath of generous proportions featuring a range of fabulous Ball and Claw feet options.

NOTE: Price includes standard white feet. Five alternative feet options are available at an additional cost as detailed below.

## CHESHIRE BATH

1750(L) X 800(W) X 660(H) QUARRYCAST: 52023.10

# CHESHIRE FEET OPTIONS

NOTE: ADDITIONAL EXTRA AND NOT INCLUDED.



POLISHED CHROME FEET: 51952.02



51952.10

WHITE P METAL FEET: B

POLISHED BRASS FEET: 51952.04

DOLL



POLISHED NICKEL FEET: 51952.05

BRUSHED NICKEL FEET: 51952.06

VICTORIA + ALBERT













TWENTY FIVE

# FREESTANDING ACRYLIC BATHS

76

# BELLA ACRYLIC FREESTANDING BATH

VOID SPACE FOR WASTE PLUMBING BATH WASTE NOT INCLUDED

1500(L) X 750(W) X 600(H) 1700(L) X 760(W) X 600(H) ACRYLIC:

ACRYLIC: 52561.10

# MARZO ACRYLIC FREESTANDING BATH

VOID SPACE FOR WASTE PLUMBING BATH WASTE NOT INCLUDED

1500(L) X 720(W) X 580(H) ACRYLIC: 52564.10

1780(L) X 780(W) X 600(H) ACRYLIC: 52563.10

# OTTO ACRYLIC BACK TO WALL BATH

VOID SPACE FOR WASTE PLUMBING BATH WASTE NOT INCLUDED

ACRYLIC: 52567.10

1500(L) X 720(W) X 560(H) 1700(L) X 750(W) X 600(H) ACRYLIC:













# DISENO ACRYLIC BACK TO WALL BATH

VOID SPACE FOR WASTE PLUMBING ADJUSTABLE FEET 350KG WEIGHT TESTED BATH WASTE NOT INCLUDED

1700(L) X 750(W) X 580(H) ACRYLIC: 52574.10



# PRODUCT FEATURE

The Diseno contemporary acrylic back-to-wall bath is endowed with the curvaceous lines of a freestanding bath.

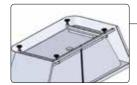
At 1700mm long, it's the perfect bathtub for bathrooms large and small where clean lines and day to day practicality are equally important.



Rear surface suitable for deck mounted tapware.

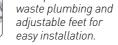
Cross-linked high grade acrylic for extra smooth finish plus superior

scratch and stain resistance.



Void space for adjustable feet for

easy installation.



ELEMENTI











WEIGHT TESTED TO 350KG





FEATURED PRODUCTS:
ABOVE: MARZO ACRYLIC FREESTANDING BATH BELOW: DISENO ACRYLIC FREESTANDING BATH



# MEDIDA ACRYLIC DROP IN BATH

BATH WASTE NOT INCLUDED 1685(L) X 750(W) X 450(H) ACRYLIC: 52573.10



# CALMA ACRYLIC DROP IN BATH

BATH WASTE NOT INCLUDED 1700(L) X 700(W) X 430(H) ACRYLIC: 52577.10



#### CORSAIR DUO ACRYLIC DROP IN BATH

OVERFLOW WASTE INCLUDED BATH WASTE NOT INCLUDED NO SURROUNDS

1700(L) X 750(W) ACRYLIC: BD-10146.WH 1800(L) X 800(W) ACRYLIC: BD-10147.WH 1800(L) X 1000(W) ACRYLIC: BD-10148.WH























79

VADO

INCLUDES HANDSHOWER

SUITABLE FOR MULTI-PRESSURE

0 STAR WELS RATING

81

80

MOMENTS SWIVELLING BATH

SPOUT Ø15MM X 187MM WALL MOUNTED / MALE CHROME:

AMERICAN STANDARD

70202.02

AMERICAN STANDARD MILANO BATH SPOUT

Ø15MM X 162MM WALL MOUNTED / MALE CHROME:

AMERICAN STANDARD ALPHA BATH SPOUT

> Ø15MM X 150MM WALL MOUNTED / FEMALE CHROME:

AMERICAN STANDARD SIMPLICITY BATH

Ø15MM X 163.5MM WALL MOUNTED / MALE CHROME: 74027.02

CHROME: VORI-140

VADO

180MM WALL MOUNTED / MALE

ORIGINS BATH SPOUT HYDRA BATH SPOUT

ELEMENTI

Ø15MM X 207MM WALL MOUNTED / FEMALE CHROME:



ION BATH SPOUT

15 X 200MM / WALL MOUNTED / FEMALE 44250.02



BRUSHED NICKEL: 44250.04



GUN METAL: 44250.29



BLACK: 44250.13



ELEMENTI

UNO BATH SPOUT

Ø15MM X 221MM / WALL MOUNTED / FEMALE

41008.02



BRUSHED NICKEL: 41008.04



GUN METAL 41008.29



BLACK: 41008.13



ELEMENTI

UNO FLOOR BATH SPOUT

Ø30MM X 1019MM / FLOOR MOUNTED



BRUSHED NICKEL:



GUN METAL: 42988.29



BLACK: 42988.13



AMERICAN STANDARD





ELEMENTI





VADO

ORIGINS BATH COLUMN

INCLUDES DIVERTER AND HANDSHOWER

CHROME: VORI-233 BRUSHED NICKEL: VORI-233.BRN

BRUSHED BRASS: VORI-233.BRG





AMERICAN STANDARD VICTORIANA BATH COLUMN

MILANO BATH COLUMN INCLUDES DIVERTER AND HANDSHOWER

CHROME: 33585.02



ELEMENTI

UNO BATH COLUMN

WELS MAINS 5 STAR

CHROME:



BRUSHED NICKEL:



GUN METAL:



BLACK: 42985.13



ELEMENTI

ION BATH COLUMN INCLUDES DIVERTER


AND HANDSHOWER MAINS PRESSURE 3 STAR WELS RATING

CHROME: 44285.02





GUN METAL: 44285.29



BLACK: 44285.13















VADO











## TOMBOLO 8

B72(L) X 200(W) X 73(H)
LAMINATE WOOD
RECOMMENDED FOR MOZZANO II, CHESHIRE,
ELDON, VETRALLA AND VETRALLA II BATHS







TOMBOLO 10

972(L) X 200(W) X 73(H) LAMINATE WOOD RECOMMENDED FOR BARCELONA II, BARCELONA III AND IONIAN BATHS







ELEMENTI

# UNIVERSAL BATH CLICKER 40MM WASTE



CHROME NO OVERFLOW:



WHITE NO OVERFLOW:





VICTORIA + ALBERT





ELEMENTI







FEATURED PRODUCT: BARCELONA II FREESTANDING BATH TOMBOLO 10

IONIAN	74				~	~	~	~	~		~	~
CHESHIRE	75				~	~	~	~	~		~	~
ELEMENTI												
BELLA	76	~	~	~	~					~		
MARZO	76	~	~	~	~					~		
ОТТО	76	V	~	~	~					~		
DISENO	76	~	~	~	~					~		
MEDIDA	78	~	~							~		
CALMA	78	~	~							~		
CORSAIR DUO	78	~								V		

# **ELEMENTI FEATURES**

# **END WASTE**

The Bella bath features an end waste, which is perfect for renovations and replacing an existing inset bath.



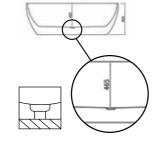
#### **SQUARE BACK** AND SIDE EDGE

The Otto bath features a square back and side edge allowing the bath to sit flush in a corner or against a wall.



# ABOVE-FLOOR WASTE

All Elementi Freestanding Baths have above-floor wastes allowing for ease of installation.



#### **DUPONT PURE ACRYLIC**

BRITISH OWNED AND OPERATED

The Domani, Marzo, Bella and Otto baths are produced from 100% cross-linked nonporous casted pure acrylic from DUPONT USA and tested to a 350kg weight limit.



# VICTORIA + ALBERT QUARRYCAST® FEATURES

#### QUALITY

Volcanic Limestone™ is Victoria + Albert's name for the very special white rock that is perfect for making baths and basins.

This is formed when the elemental forces associated with liquid magma act upon surrounding soft, chalky limestone. The immense heat and pressure from the magma transforms the neighbouring rock into a new material made up of incredibly hard strands.



Victoria + Albert blends milled Volcanic Limestone™ with high quality resins to bind these strands into a complex 3D matrix. The finished result is Quarrycast® - a world-class composite with an exceptional strength-to-weight ratio.



rich in volcanic limestone



Twenty Five Year Guarantee

#### **STRENGTH**

Being rich in Volcanic Limestone™, Quarrycast® is a unique composite that is more than twice as strong as other materials.

# Absolute Safety

Have complete confidence

# Rock Solid

No flexing or creaking

## Design Freedom

With the ability to create beautiful forms, Quarrycast® has outperformed rival solid composites in strength tests conducted by independent material testing experts Lucideon\*.

Mean modulus of rupture (MPa)



23.1MPa Victoria + Albert baths QUARRYCAST®



7MPa Leading acrylic and composite bath brand (Avg)

#### **TEMPERATURE**

Unlike solid stone, Quarrycast® is warm to the touch, possessing superlative heat-retention properties.

# More Comfortable

Warm to the touch

#### More Relaxing Water stays warmer for longer

## More Economical Less water top-up

Quarrycast® surpassed alternative materials in

laboratory tests on bath water heat retention, conducted by independent material testing experts, Lucideon\*.

# Temperature °C

after 60 minutes:



QUARRYCAST®



Steel enamel



Cast iron

- \* Lucideon is an independent, international materials technology company that focuses on innovation, sustainability and quality assurance of materials They are a UKAS accredited testing laboratory (No. 0013) in the UK and have Lucideon
- \*\* IAPMO Research and Testing Laboratory provides full service, independent product testing at either their on-site laboratory (Ontario, USA) or at the manufacturer's facility.



## **EXTERNAL PAINT FINISH**

Having a smooth exterior surface, Quarrycast® baths and basins are easy to decorate using either oil or waterbased paints.

### **VOID SPACE**

A new feature of the Mozzano II, Barcelona II and III is a void space underneath the bath for waste plumbing and P-Trap installation (depending on trap height). This removes the need to make a hole in the floor to accommodate the waste.

A reduced internal depth also allows for easier transfer in and out of the bath, makes bathing children effortless, and requires less water to fill.

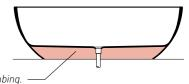


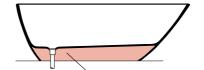
Mozzano





Barcelona II / III





Void space for waste plumbing.

